Actual Revenue FY2022 vs. Actual Revenue FY2023 JANUARY FY2023 Comparison

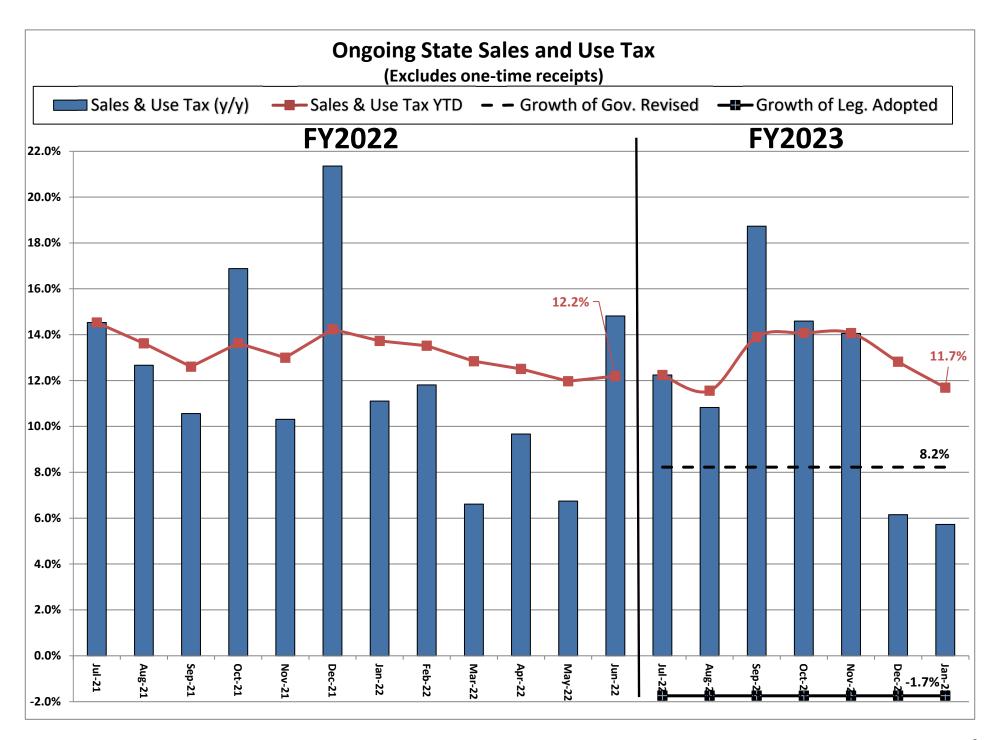
	Actual JANUARY FY2022	Actual JANUARY FY2023	DOLLAR CHANGE	PERCENT CHANGE
ONGOING RECEIPTS				
Net Sales and Use Tax (excl. cost of admin)	131,111,716	138,622,020	7,510,305	5.7%
Lottery*	19,645,080	13,252,949	(6,392,131)	-32.5%
Net Contractor's Excise Tax	16,849,204	20,729,793	3,880,589	23.0%
Insurance Company Tax	14,770,609	19,247,166	4,476,557	30.3%
Unclaimed Property Receipts	344,025	(2,893,187)	(3,237,212)	N/A
Licenses, Permits, and Fees	10,106,711	10,561,447	454,736	4.5%
Tobacco Taxes	1,057,012	3,566,057	2,509,045	237.4%
Trust Funds	-	-	0	N/A
Net Transfers In (excluding one-time)	2,010,531	925,378	(1,085,153)	-54.0%
Alcohol Beverage Tax	2,369,639	2,289,105	(80,533)	-3.4%
Bank Franchise Tax	1,023,820	340,057	(683,763)	-66.8%
Charges for Goods and Services	1,451,429	1,165,770	(285,659)	-19.7%
Telecommunications Tax	222,517	198,027	(24,489)	-11.0%
Severance Taxes	-	1,366,011	1,366,011	N/A
Investment Income and Interest	12,935	11,186	(1,748)	-13.5%
Alcohol Beverage 2% Wholesale Tax	-	296,114	296,114	N/A
SUBTOTAL (ONGOING RECEIPTS)	\$ 200,975,227	\$ 209,677,894	\$ 8,702,667	4.3%
ONE-TIME RECEIPTS				
Bank Franchise Tax Prior Year Revenue	-	508,926	508,926	N/A
SUBTOTAL (ONE-TIME RECEIPTS)	\$ 0	\$ 508,926	\$ 508,926	N/A
GRAND TOTAL	\$ 200,975,227	\$ 210,186,820	\$ 9,211,593	4.6%

NOTES

^{*} The decrease in Lottery is partially due to timing of receipts to the general fund in FY2022.

Actual Revenue FY2022 vs. Actual Revenue FY2023 Year-To-Date Through JANUARY FY2023 Comparison

	Actual JANUARY FY2022	Actual JANUAF FY2023	RY DOLLAR	YTD GROWTH OVER FY2022
ONGOING RECEIPTS				
Net Sales and Use Tax (excl. cost of admin)	825,933,028	922,51	3,406 96,580,37	78 11.7%
Lottery	93,487,500	98,40	3,550 4,916,05	5.3%
Net Contractor's Excise Tax	102,656,508	128,33	9,830 25,683,32	25.0%
Insurance Company Tax	59,902,862	67,11	9,635 7,216,77	73 12.0%
Unclaimed Property Receipts	70,375,624	83,39	4,283 13,018,66	60 18.5%
Licenses, Permits, and Fees	26,772,764	26,45	1,668 (321,09	97) -1.2%
Tobacco Taxes	30,000,000	30,00	0,000	0.0%
Trust Funds	29,512,894	31,89	0,322 2,377,42	28 8.1%
Net Transfers In (excluding one-time)	15,701,537	13,37	8,315 (2,323,22	-14.8%
Alcohol Beverage Tax	4,920,332	4,78	3,376 (136,95	56) -2.8%
Bank Franchise Tax	4,863,761	4,61	7,975 (245,78	-5.1%
Charges for Goods and Services	7,482,535	7,29	6,148 (186,38	-2.5%
Telecommunications Tax	1,411,054	1,22	4,655 (186,39	99) -13.2%
Severance Taxes	5,079,192	4,60	5,166 (474,02	26) -9.3%
Investment Income and Interest	19,483,023	13,76	1,991 (5,721,03	-29.4%
Alcohol Beverage 2% Wholesale Tax	1,470,456	1,81	2,776 342,32	20 23.3%
SUBTOTAL (ONGOING RECEIPTS)	\$ 1,299,053,071	\$ 1,439,59	3,095 \$ 140,540,02	10.8%
ONE-TIME RECEIPTS				
Bank Franchise Tax Prior Year Revenue	-	69	2,349 692,34	19 N/A
One-Time Sales and Use Tax	28,305,843		- (28,305,84	13) -100.0%
SUBTOTAL (ONE-TIME RECEIPTS)	\$ 28,305,843	\$ 69	2,349 \$ (27,613,49	94) -97.6%
GRAND TOTAL	\$ 1,327,358,915	\$ 1,440,28	5,444 \$ 112,926,52	8.5%



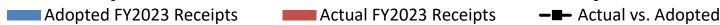
Legislative Adopted FY2023 Estimate (Feb. 2022) vs. Actual Revenues JANUARY FY2023 Comparison

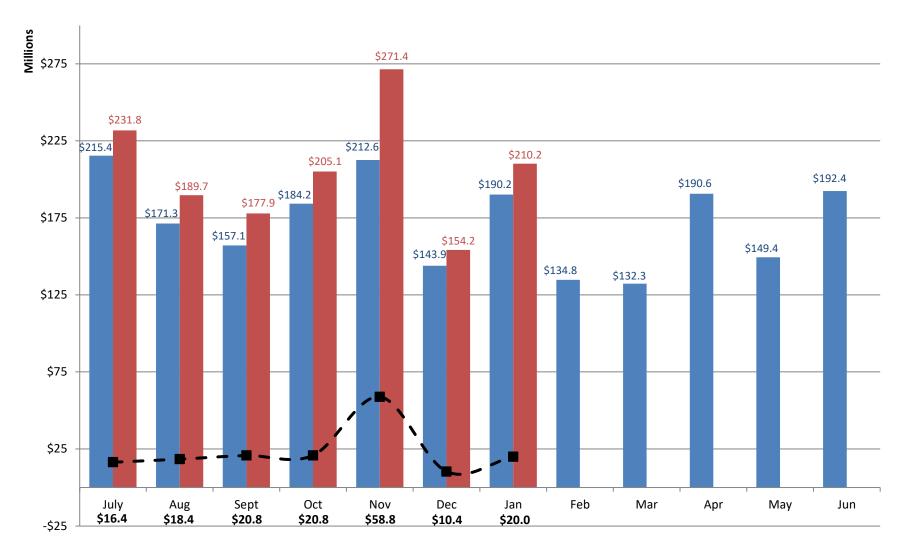
	eg Adopted JANUARY FY2023	Actual JANUARY FY2023	DOLLAR CHANGE	PERCENT CHANGE
ONGOING RECEIPTS				
Net Sales and Use Tax (excl. cost of admin)	127,175,552	138,622,020	11,446,468	9.0%
Lottery	14,160,309	13,252,949	(907,360)	-6.4%
Net Contractor's Excise Tax	15,847,957	20,729,793	4,881,837	30.8%
Insurance Company Tax	15,810,249	19,247,166	3,436,918	21.7%
Unclaimed Property Receipts	(1,185,716)	(2,893,187)	(1,707,471)	N/A
Licenses, Permits, and Fees	9,596,971	10,561,447	964,477	10.0%
Tobacco Taxes	686,261	3,566,057	2,879,796	419.6%
Trust Funds	-	-	0	N/A
Net Transfers In (excluding one-time)	706,101	925,378	219,277	31.1%
Alcohol Beverage Tax	2,380,706	2,289,105	(91,601)	-3.8%
Bank Franchise Tax	1,807,430	340,057	(1,467,373)	-81.2%
Charges for Goods and Services	1,349,410	1,165,770	(183,641)	-13.6%
Telecommunications Tax	206,070	198,027	(8,043)	-3.9%
Severance Taxes	1,350,511	1,366,011	15,499	1.1%
Investment Income and Interest	33,698	11,186	(22,511)	-66.8%
Alcohol Beverage 2% Wholesale Tax	 229,457	 296,114	 66,657	29.0%
TOTAL (ONGOING RECEIPTS)	\$ 190,154,967	\$ 209,677,894	\$ 19,522,927	10.3%
ONE-TIME RECEIPTS				
Bank Franchise Tax Prior Year Revenue	 	 508,926	508,926	N/A
SUBTOTAL (ONE-TIME RECEIPTS)	\$ 0	\$ 508,926	\$ 508,926	N/A
GRAND TOTAL	\$ 190,154,967	\$ 210,186,820	\$ 20,031,853	10.5%

Legislative Adopted FY2023 Estimate (Feb. 2022) vs. Actual Revenues Year-to-Date Through JANUARY FY2023 Comparison

	∟eg. Adopted ANUARY YTD FY2023	J	Actual ANUARY YTD FY2023	DOLLAR CHANGE	YTD % Chg. Actual/Adopt Comparison
ONGOING RECEIPTS					
Net Sales and Use Tax (excl. cost of admin)	818,838,859		922,513,406	103,674,547	12.7%
Lottery	91,161,864		98,403,550	7,241,686	7.9%
Net Contractor's Excise Tax	104,029,806		128,339,830	24,310,023	23.4%
Insurance Company Tax	62,580,316		67,119,635	4,539,318	7.3%
Unclaimed Property Receipts	53,607,251		83,394,283	29,787,032	55.6%
Licenses, Permits, and Fees	26,888,101		26,451,668	(436,433)	-1.6%
Tobacco Taxes	30,000,000		30,000,000	0	0.0%
Trust Funds	31,890,322		31,890,322	0	0.0%
Net Transfers In (excluding one-time)	13,583,631		13,378,315	(205,316)	-1.5%
Alcohol Beverage Tax	4,902,575		4,783,376	(119,199)	-2.4%
Bank Franchise Tax	3,715,298		4,617,975	902,677	24.3%
Charges for Goods and Services	9,009,980		7,296,148	(1,713,831)	-19.0%
Telecommunications Tax	1,291,053		1,224,655	(66,398)	-5.1%
Severance Taxes	5,744,257		4,605,166	(1,139,091)	-19.8%
Investment Income and Interest	15,686,789		13,761,991	(1,924,798)	-12.3%
Alcohol Beverage 2% Wholesale Tax	1,670,951		1,812,776	 141,824	8.5%
SUBTOTAL (ONGOING RECEIPTS)	\$ 1,274,601,054	\$	1,439,593,095	\$ 164,992,041	12.9%
ONE-TIME RECEIPTS					
Bank Franchise Tax Prior Year Revenue	_		692,349	 692,349	N/A
SUBTOTAL (ONE-TIME RECEIPTS)	\$ 0	\$	692,349	\$ 692,349	N/A
GRAND TOTAL	\$ 1,274,601,054	\$	1,440,285,444	\$ 165,684,390	13.0%







Through 7 months, total actual receipts were \$165.7 million MORE than the Adopted FY2023 estimate.

Governor's Revised FY2023 Estimate (Nov. 2022) vs. Actual Revenues JANUARY FY2023 Comparison

	Gov. Revised JANUARY FY2023	Actual JANUARY FY2023	DOLLAR CHANGE	MTD % Chg. Actual/Revised Comparison
ONGOING RECEIPTS				
Net Sales and Use Tax (excl. cost of admin)	137,169,748	138,622,020	1,452,272	1.1%
Lottery	13,072,589	13,252,949	180,360	1.4%
Net Contractor's Excise Tax	17,963,357	20,729,793	2,766,436	15.4%
Insurance Company Tax	17,203,843	19,247,166	2,043,323	11.9%
Unclaimed Property Receipts	(2,177,677)	(2,893,187)	(715,510)	N/A
Licenses, Permits, and Fees	10,059,971	10,561,447	501,477	5.0%
Tobacco Taxes	2,695,370	3,566,057	870,687	32.3%
Trust Funds	-	-	0	N/A
Net Transfers In (excluding one-time)	814,203	925,378	111,175	13.7%
Alcohol Beverage Tax	2,472,411	2,289,105	(183,306)	-7.4%
Bank Franchise Tax	2,542,283	340,057	(2,202,226)	-86.6%
Charges for Goods and Services	1,561,000	1,165,770	(395,231)	-25.3%
Telecommunications Tax	189,423	198,027	8,604	4.5%
Severance Taxes	1,919,123	1,366,011	(553,112)	-28.8%
Investment Income and Interest	16,587	11,186	(5,401)	-32.6%
Alcohol Beverage 2% Wholesale Tax	248,229	296,114	47,885	19.3%
TOTAL (ONGOING RECEIPTS)	\$ 205,750,461	\$ 209,677,894	\$ 3,927,433	1.9%
ONE-TIME RECEIPTS				
Bank Franchise Tax Prior Year Revenue	-	508,926	508,926	N/A
SUBTOTAL (ONE-TIME RECEIPTS)	\$ 0	\$ 508,926	\$ 508,926	N/A
GRAND TOTAL	\$ 205,750,461	\$ 210,186,820	\$ 4,436,359	2.2%

Governor's Revised FY2023 Estimate (Nov. 2022) vs. Actual Revenues Year-To-Date Through JANUARY FY2022 Comparison

	Gov. Revised ANUARY YTD FY2023	J	Actual ANUARY YTD FY2023	DOLLAR CHANGE	YTD % Chg. Actual/Revised Comparison
ONGOING RECEIPTS					
Net Sales and Use Tax (excl. cost of admin)	913,733,912		922,513,406	8,779,494	1.0%
Lottery	98,533,558		98,403,550	(130,008)	-0.1%
Net Contractor's Excise Tax	122,982,016		128,339,830	5,357,814	4.4%
Insurance Company Tax	67,547,909		67,119,635	(428,274)	-0.6%
Unclaimed Property Receipts	80,364,303		83,394,283	3,029,980	3.8%
Licenses, Permits, and Fees	27,648,910		26,451,668	(1,197,242)	-4.3%
Tobacco Taxes	30,000,000		30,000,000	(0)	0.0%
Trust Funds	31,890,322		31,890,322	0	0.0%
Net Transfers In (excluding one-time)	13,591,974		13,378,315	(213,659)	-1.6%
Alcohol Beverage Tax	4,968,703		4,783,376	(185,327)	-3.7%
Bank Franchise Tax	5,390,142		4,617,975	(772,167)	-14.3%
Charges for Goods and Services	8,182,122		7,296,148	(885,974)	-10.8%
Telecommunications Tax	1,215,347		1,224,655	9,307	0.8%
Severance Taxes	4,791,265		4,605,166	(186,098)	-3.9%
Investment Income and Interest	13,793,670		13,761,991	(31,679)	-0.2%
Alcohol Beverage 2% Wholesale Tax	1,808,929		1,812,776	3,847	0.2%
SUBTOTAL (ONGOING RECEIPTS)	\$ 1,426,443,080	\$	1,439,593,095	\$ 13,150,015	0.9%
ONE-TIME RECEIPTS					
Bank Franchise Tax Prior Year Revenue	14,625		692,349	677,724	4634.0%
SUBTOTAL (ONE-TIME RECEIPTS)	\$ 14,625	\$	692,349	\$ 677,724	4634.0%
GRAND TOTAL	\$ 1,426,457,705	\$	1,440,285,444	\$ 13,827,739	1.0%